Townhomes at Traditions East Neighborhood Association, Inc.

Thank you for your purchase of a Lennar Home! Attached you will find the Design Guidelines for the Townhomes at Traditions East Neighborhood Association, Inc. The Association's governing documents require that any modifications to the exterior of your home be approved by the Association.

These Design Guidelines are provided to you to help establish what modifications would generally be approved, however, each modification is reviewed on a case-by-case basis and based on your specific Lot. These guidelines are not intended to provide any preapproval and are subject to change by Lennar and/or the Association.

All approvals are subject to the following conditions:

- 1. Change/improvement must not impede the flow of water in any drainage easement or swale.
- For any portion of construction in any easement, owner/applicant must hold the
 Association harmless for any costs associated with repair/replacement of
 change/improvement should the Association or local municipality or local utility need to
 enter such easement.

At the end of this document you will find the Association's Request for Modification Form. This form should be completed for any modification and returned to your Association Manager. The completed form can be sent to:

Fieldstone Association Management
Jason Hixon
Association Manager
jasonhixon@fieldstonerp.com
2675 Paces Ferry Road
Suite #125
Atlanta, Georgia 30339
Fax: 678-819-5366

A completed form must be submitted through the Association for all modifications. THE VERBAL APPROVAL OF ANY SALES AGENT, LENNAR EMPLOYEE, OR ASSOCIATION REPRESENTATIVE IS NOT SUFFICIENT. ALL MODIFICATION APPROVALS MUST BE IN WRITING.

When plans are required, they must be submitted with the form. A form is attached to these guidelines. Additional forms are available from the Association.

Again, congratulations on your new home and welcome to Townhomes at Traditions East!

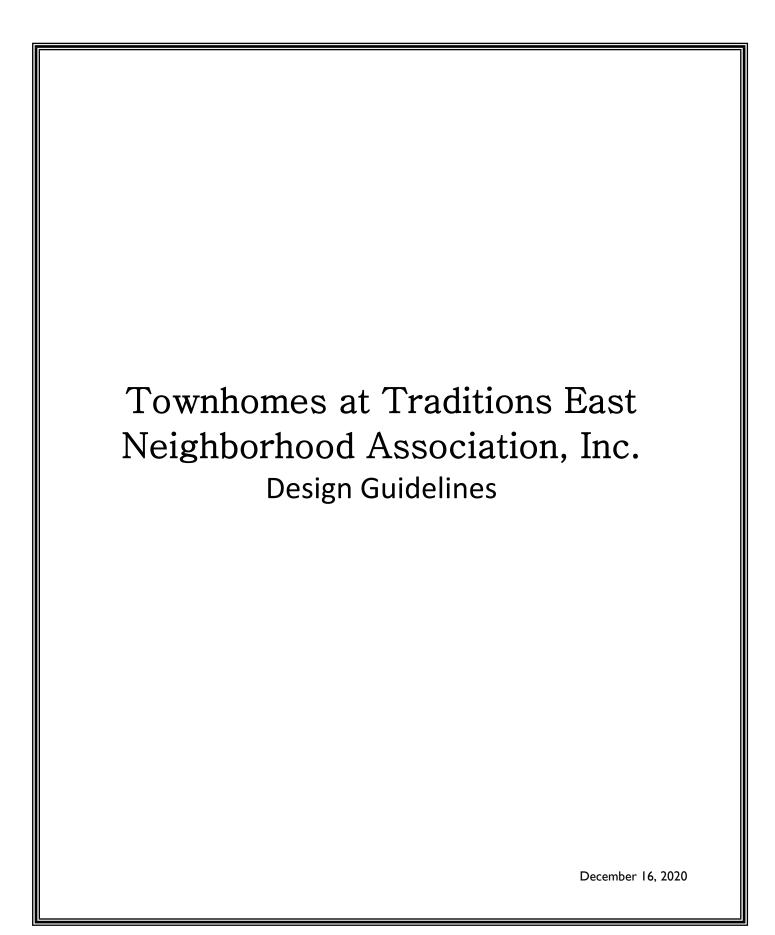


Table of Contents

A.	Definitions					
	Overall Goal	<u>1</u>				
В.	Application Information					
	Association Review - Enforcement Procedures	<u>2</u>				
C.	Timeliness of Work	<u>2</u>				
	All Required Permits	<u>2</u>				
D.	Guideline1: Patios and Walkways	<u>4</u>				
	Guideline 2: Exterior Appearance, Decorative Objects, Front Porch Flower Pots					
	Guideline 3: Garden Plots					
	Guideline 4: Basketball Goals					
	Guideline 5: Fences					
	Guideline 6: Exterior Landscaping and Maintenance					
	Guideline 7: Decks	<u>13</u>				
	Guideline 8: Exterior Building Alterations and Additions	14				
	Guideline 9: Vehicles and Parking	17				
	Guideline 10: Satellite Dishes, Window Air Conditioners, and Window Fans					
	Guideline 11: Addresses					
	Guideline 12: Signs in Yards					
	Guideline 13: Business Use					
E.	Attachment: Modification Review Form	22				

A. DEFINITIONS

<u>The Protective Covenants</u> contain design review authority and broad, general objectives of the community association to protect property values and integrity of the subdivision.

<u>The Design Guidelines</u>, which may be modified from time to time, have been developed to supplement and amplify the Covenants. The Design Guidelines serve two purposes:

- 1. To assist the homeowner, both in designing the proposed improvement and in determining how to apply for Approval;
- 2. To provide criteria for consistent decisions by The Association.

OVERALL GOAL

The overall goal of the Protective Covenants and Design Guidelines is to keep the community an attractive and desirable place in which to live.

B. <u>APPLICATION INFORMATION</u>

1. The following exterior additions, improvements or modifications do **not** require a Request for Modification Review Form to be submitted **provided** certain conditions are met:

Flag Poles mounted to front of unit (Guideline 2) Children's Wading Pools (Guideline 6)

If you are unsure whether a Request for Modification Review Form needs to be turned in, please submit one!

- A completed form must be submitted to the Association for all other types of modifications. <u>The verbal approval of any sales agent, developer, Lennar employee, or Association representative is NOT sufficient. All approvals must be in writing.</u> When plans are required, they must be submitted with the form. A form is attached to these guidelines. Additional forms are available from the Association' and the Owner's Portal.
- 3. The Protective Covenants state, "If the Association fails to approve or to disapprove submitted plans and specifications within thirty (45) days after the plans and specifications have been submitted to it, the foregoing will be deemed approved." Any homeowner applying this rule must be able to prove in writing that any plans and specifications were received by the Association as a completed modification packet.

ASSOCIATION REVIEW - ENFORCEMENT PROCEDURES

- 4. Violation of the Design Guidelines and/or the Protective Covenants may result in the following:
 - a. Suspension of the right to vote;
 - b. Suspension of the right to use the recreational facilities and common areas;
 - c. Recordation of notice of committee violation with the appropriate court;
 - d. Imposition of a fine on a per violation and/or per day basis;
 - e. Correction of the violation by the Association with all costs charged to the violator;
 - f. Filing a lien for all fines, attorney's fees and costs to correct the violation.

C. TIMELINESS OF WORK

All work approved by the Board of Directors shall be completed within three months of the approval date, unless otherwise approved. If the work is not performed in this timeframe, the work must be resubmitted for approval. Homeowners should submit a time-line of the work scheduled. Homeowners shall inform the Association upon completion of a project so that a final inspection may be performed.

ALL REQUIRED PERMITS

- 1. All homeowner Modification Request Forms that involve construction or alteration of a structure that requires a building permit from the local municipality(s) having jurisdiction must be submitted and reviewed for compliance with the Design Guidelines by the Association based only on the Design Guidelines, not the permitting requirements of the municipality nor any State or Federal governing agency. All required building permits must be granted by the local municipality having jurisdiction <a href="https://example.com/before/
- 2. It is the responsibility of the homeowner to confirm if a building permit is required the local municipality for the requested structure. Board of Directors do not have the authority or the ability to inform homeowners if municipality requires a building permit.
- 3. The homeowner is fully responsible for obtaining the necessary permits as required by the governmental agencies having jurisdiction over the proposed improvement. The homeowner is solely responsible for compliance with the codes and ordinances of the governmental agencies having jurisdiction over the construction.
- 4. Lennar, the Association and the Board of Directors shall not be held responsible for any modification or alteration constructed by or on the behalf of homeowners who do not obtain the proper permits. This is regardless of whether the structure is approved by the HOA, as the Association makes decisions based solely on the Design Guidelines.

5. Keep in mind that in the event a permit is successfully obtained from a local municipality or county, the Modification Request Form must be submitted, reviewed and approved before work can begin. A permit does not guarantee approval by Lennar/the Association/Board of Directors.

The contents of these guidelines, and any actions of Lennar or the Association, Board of Directors or its agents, are not intended to be, and should not be construed to be an approval of the adequacy, reasonableness, safety, structural integrity, or fitness for intended use of submitted plans, materials, or construction, nor ensuring compliance with building codes, zoning regulations, or other governmental requirements. Neither the Association, the Board, nor member thereof shall be held liable for injury, damages or loss arising out of any approval or disapproval, construction or through such modification to a lot.

GUIDELINE NUMBER 1: PATIOS AND WALKWAYS

- 1. Submission of a form for a patio is required. The following guidelines apply:
 - a. The patio does not extend beyond the sidelines of the house and does not extend to within ten (10) feet of the side property lines
 - b. The patio does not exceed six (6) inches above ground level at any point
 - c. The existing drainage patterns are not altered in a manner that adversely impacts any adjacent properties and the drainage of the patio is directed to the homeowner's own property and properly dispersed.
- 2. Submission of a form for a walkway is required. The following guidelines apply:
 - a. Only applicable for end units.
 - b. Is no closer than ten (10) feet from the side property lines
 - c. The walkway does not exceed four (4) inches above ground level at any point
 - d. If the existing drainage patterns are not altered in a manner that adversely impacts any adjacent properties and the drainage of the sidewalk is directed to the homeowner's own property and properly dispersed.
 - e. The width of the walkway shall not exceed 4'-0".
 - f. The form must note finish or texture if other than a natural broom finish in an unaltered concrete color.

GUIDELINE NUMBER 2: EXTERIOR APPEARANCE, DECORATIVE OBJECTS, FRONT PORCH FLOWER POTS, LIGHTING, HOUSE NUMBERS, ETC.

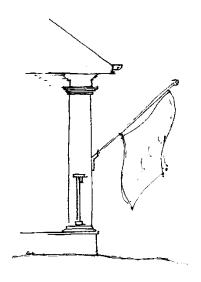
Exterior Appearance - General

The preservation of the character of the exterior appearance of homeowner property is the primary purpose of the Design Guidelines. In making selections or decisions, homeowners should consider the following:

- 1. Window treatments that are visible to the street should be made to blend with the exterior by using a white or off-white liner so that the vibrant colors or patterns you select for the interior do not clash with your exterior colors.
- 2. A form for approval is not required for one (1) decorative object placed in the front or side yards or porch that is a natural color, does not exceed 18" in height and is located within 15' of the boundary of the home.
- 3. A form must be submitted for all other exterior DECORATIVE objects, both natural and manmade. Exterior DECORATIVE objects include items such as bird baths, birdhouses, wagon wheels, sculptures, statues, fountains, pools, antennas, free-standing poles of all types, flag poles, gazing balls, solar lights and yard art, and items attached to approved structures and visible from any street.
- 4. Objects will be evaluated on criteria such as location, proportions, color and appropriateness to the surrounding environment.
- 5. Outdoor storage of clothing or shoes, indoor furniture, cleaning equipment, and the like is strictly prohibited.
- 6. A form is not required for landscape lights that meet the following criteria:
 - a. Light fixture does not exceed twelve (12) inches in height; and
 - b. The number of light fixtures does not exceed five (5); and
 - All lighting does not exceed 20 watts rating (low voltage lighting), should be white or clear, non-glare, and shall be directed towards the homeowner's house and landscaping only.
 - d. Landscape lighting shall be located only along the walkway from the driveway to the front door/porch. No closer than 12' apart so that light "pattern" does not overlap. Landscape lighting will not be permitted along the sides of the driveway or elsewhere in front of the house. Up-lighting of trees and of the house will be considered on a case by case basis.

GUIDELINE NUMBER 2: EXTERIOR APPEARANCE, DECORATIVE OBJECTS, FRONT PORCH FLOWER POTS, LIGHTING, HOUSE NUMBERS, ETC. - Continued

- 7. A form is **not** required to be submitted for a single flag pole staff attached to a portion of the front of the house to display the official state flag of Georgia or the official flag of the United States of America. Such flags may not exceed **3 x 5 FT** in size. These poles may also be used for the temporary display of flags related to schools, colleges, universities, or flags such as might be used for holiday seasons. Temporary flag displays shall be limited to the season. See Figure **1**.
- 8. Front doors and entry area decorations must be in keeping with the style and colors of the house and community. Live plants and live flowers in pots must always be neat and healthy. Neatly maintained front porch flower pots, containing evergreens/flowers, do **not** require submission of a form. Maximum of four(4) to five (5) pots that compliment scale and style of the home and community.
- 9. House numbers shall only be displayed in the original location.
- 10. Holiday decorations and lighting may be installed in a reasonable manner for the various recognized holidays. Holiday decorations and lighting may be in use until fifteen (15) days after the Holiday. Holiday decorations must be contained exclusively to your front entry stoop and respective private rear porches and entries.



3x5 Flag Mounted to Column

Fig. 1

GUIDELINE NUMBER 3: GARDEN PLOTS

- 1. A form must be submitted for garden plots. No bean poles will be permitted. The following guidelines apply:
 - a. All garden plots/planters should be in the rear of your home, on the respective deck or porch that serves your townhome. Garden plots located on the common area landscape are <u>prohibited</u>, this includes the grassy areas behind your townhome between your driveways and on the side of corner townhome units.
 - b. The size of the plot/planter/pot grouping should not exceed 2x4 square feet in dimension, garden/flower pot groupings should not exceed three to five (3-5) various sized flower pots grouped together tastefully. Max number of groupings is two to three (2-3) and should be appropriate in scale with the space you wish to locate them.
 - c. The maximum height of plants should not exceed three (3) feet in height at full growth.
 - d. The garden groupings must be properly maintained per the community standards.
- 2. All garden plots must be located behind the rear line of the house.
- 3. Garden plots are planting areas or pot groupings that contain anything other than ornamental plants, such as vegetables and herbs.
- 4. Garden plots shall be deadheaded, cleared of dead plants, and overgrowth after the growing season.

GUIDELINE NUMBER 4: BASKETBALL GOALS AND PLAY EQUIPMENT

- 1. A form must be submitted for Basketball goals, trampolines and playhouse.
- 2. Any play or sport equipment such as: sport balls and matching goals, bikes, scooters, skate boards, hover boards, etc. must be stored away after use within garage or home.

GUIDELINE NUMBER 5: FENCES, PRIVACY SCREENS – See Figure 5.

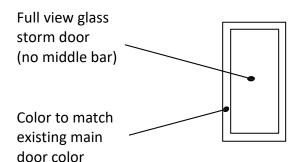
- 1. Fences:
 - a. NO Fences. Platted as building footprints, not lots.
- 2. Dog Runs are not permitted.

GUIDELINE NUMBER 6: EXTERIOR LANDSCAPING AND MAINTENANCE

- 1. A form is required to be submitted for ornamental trees and shrubbery.
- 2. Retaining Walls in the front of a home should be brick, stone, or split-face concrete block to match the house. Landscape timber walls will be allowed in rear and side yards on a case by case basis. **All** retaining walls must be submitted to the ARC for approval.

GUIDELINE NUMBER 8: EXTERIOR BUILDING ALTERATIONS AND ADDITIONS

- 1. A form must be submitted for all **exterior** building alterations and additions.
- 2. Storm doors must be made of anodized bronze or anodized aluminum with baked enamel painted finish that matches the front door of the house. Storm door windows must be of solid glass with no decorative or protective metal workings. A form must be submitted for all storm doors (on the front, side, or rear of the house) and contain the following information: See Figure 9. No screen doors will be permitted.
 - a. Picture or drawing of the door on which storm door will be installed; and
 - b. Picture depicting style of storm door to be installed; and
 - c. Color.



GUIDELINE NUMBER 8: EXTERIOR BUILDING ALTERATIONS AND ADDITIONS -Continued

- 3. Storm windows must be made of anodized bronze or anodized aluminum with baked enamel finish compatible with the primary and trim colors of the house. Storm windows must be of solid glass with no decorative or protective metal workings. A form must be submitted and contain the following information:
 - a. Storm windows must comply with window to be covered; and
 - b. Picture or drawing of the window; and
 - c. Picture depicting style of storm window to be installed; and
 - d. Color.
- 4. Decorative Windows such as stained glass, decorative glass, etched glass, or leaded glass must be housed in wood frames and use muted colors. Colors must be compatible with the design of the house. All colors are subject to review of the ARC.
- 5. For any changes to the plans as approved by the ARC, the owner must submit such changes for approval prior to commencing construction.
- 6. Tennis courts are prohibited
- 7. Storage structures will be considered only on a case by case basis. For any storage structure, all adjacent neighbors must approve, and their signature placed on the Modification Request Form. A form must be submitted for all storage structures.
 - a. No <u>Sheds</u> are permitted. (*Owner can try to request again after Homeowner board transitions*)
 - a. No prefabricated structures are permitted.
 - b. Storage structures shall be located in the rear yard of the property and located against the rear of the home, no closer to a property line than the sidelines of the home.
 - c. Storage structures may not be used for any purpose that may be deemed by the ARCto cause disorderly, unsightly, or un-kept conditions.
 - d. Storage structures' exterior materials must match the exterior materials used on the home. For example, if the house is stucco then the addition shall be stucco. If the house is a combination of materials, the structure shall be compatible with the materials on the adjacent face of the existing house.
 - e. Storage structure's exterior details must match the exterior details of the home, such as fascia, crown molding, panel doors, etc.

GUIDELINE NUMBER 8: EXTERIOR BUILDING ALTERATIONS AND ADDITIONS - Continued

- 8. Homeowners are advised that local municipalities having jurisdiction will require a building permit for construction of any structure, attached or detached.
- 9. A form must be submitted for all awnings. Awnings or coverings must be a structural extension of the home's existing roof. Colors or finish must be compatible with the home's primary and trim colors. Addition of awnings or coverings requires the following information:
 - a. Picture or drawing of all windows/doors on which awnings will be installed and their location (back or side – generally, awnings are not allowed on the front of the home);
 - b. Picture depicting the style of awning to be installed; and
 - c. Color samples and materials list.
- 10. Pergolas and Gazebos are prohibited.
- 11. Outdoor Drapery must be of solid white, cream, or natural tan in color. Drapery hardware must be made of anodized bronze or anodized aluminum with baked enamel finish compatible with the primary and trim colors of the community. Drapery must be maintained, regularly cleaned, and in good repair at all times. When not in use drapery must be neatly pulled back to maintain a clean, tasteful appearance. Note: Weighted drapery is encouraged to keep drapery contained within back porch or deck footprint. All outdoor drapery must receive Board approval prior to installation.
 - a. Outdoor roller blinds/shades, folding screens, and room dividers are prohibited

GUIDELINE NUMBER 9: VEHICLES AND PARKING

- 1. The recreational area parking lot is intended for the use of residents (in good standing) during their use of the recreational area, pool and tennis courts and clubhouse facilities.
 - a. No boat, trailer, camper or any other type of recreational vehicle may be parked or stored in open view on residential or common property.
 - b. Any vehicle left parked in a common area is subject to be towed by the Association.
- 2. All cars parked in open view must be operable, may not be unsightly, and must have current license plates and registration.
- 3. No vehicle may be parked on any yard or sidewalk.

- 4. Parking of vehicles on the street is limited and subject to the Covenants, Conditions and Restrictions. Temporary parking (four hours or less) is allowed if it does not pose a nuisance to neighbors or impede traffic flow. Homeowners are responsible for guest parking and must ensure that guests park in a safe manner and do not impede access to other driveways and traffic (i.e. park only on one side of the street).
- All homeowner vehicles should be parked in the garage. If the number of vehicles exceeds
 the number of spaces in the garage, vehicles may be parked on homeowner's own
 driveway.
- 6. No commercial vehicles are to be parked overnight on neighborhood streets or driveways.
- 7. Parking is never allowed within 20 feet of an intersection, nor in front of any fire hydrant.

GUIDELINE NUMBER 10: SATELLITE DISHES/WINDOW AIR CONDITIONERS/WINDOW FANS

- 1. The following guidelines for mounted satellite dishes must be met:
 - a. Satellite dishes must be no larger than twenty-four (24) inches in diameter
 - b. Rooftop mounting of satellite dishes on the rear of the house (out of public view) shall be required unless installation in such location imposes unreasonable delay or prevents the use of the antennae, unreasonably increases the cost of installation or an acceptable quality signal cannot otherwise be obtained.
 - c. If ground mounted, satellite dishes must be screened from view by evergreen landscaping not lattice. Any cable must be buried. A maximum of two satellite dishes per lot is allowed. See figure 11.
 - d. Satellite dishes mounted on the house wall or roofs shall be located in a manner that limits the visibility of the dish(es) to the street. Every effort shall be made to locate the dish discretely and out of view.
 - e. Front yard mounting of satellite dishes is strongly discouraged due to the difficulty in properly screening the dish. However, if there is no other reasonable alternative location, all dishes located in the front shall be mounted on grade within five (5) feet of the house and screened with evergreen landscaping that will provide screening without blocking the signal. See Figure 11.
- 2. Colors of satellite dishes are subject to review. Colors shall be neutral and be compatible with the colors of the house.
- 3. Wiring or cabling shall be installed so as to be minimally visible and blend into the material to which it is attached.

- 4. The owner or occupant shall be responsible for the maintenance and repair of the satellite dish including, but not limited to, (i) reattachment of satellite dish, and any components thereof, within forty-eight (48) hours of dislodging, for any reason, from its original point of installation;
 - (ii) repainting or replacement, if for any reason the exterior surface of the satellite dish becomes worn, disfigured or deteriorated.
- 5. Window air conditioners or window fans are prohibited. Any other type of appliance or device located in a window or wall where the device is visible on the exterior must be approved.

GUIDELINE NUMBER 11: ADDRESSES

- 1. Address plaque numbers that differ from the original installed by the builder are prohibited.
- 2. No plants shall be planted in such a manner that such planting and their future growth obstruct view of the address plaque.
- 3. Curb applied painted addresses are not allowed.

GUIDELINE NUMBER 12: SIGNS IN YARDS

- 1. The ONLY sign allowed in the front or side yard is a FOR SALE or FOR RENT sign or signs required by legal proceedings, in accordance with the Covenants.
- 2. BOOSTER signs from schools or organizations are allowed to be displayed for a maximum period of two (2) consecutive weeks.
- 3. CONTRACTOR signs to identify current work being done by contractor(s) are allowed to be displayed for a maximum period of two (2) consecutive weeks.
- 4. POLITICAL signs may be displayed two weeks prior to an election and should be removed within twenty-four (24) hours of said election.
- 5. Signs must not exceed 2 x 3 feet in size.
- 6. Security signs as required by Governing Agencies are permissible.

GUIDELINE NUMBER 13: BUSINESS USE

- 1. Each lot shall be used for residential purposes only, and no trade or business of any kind may be conducted in or from a Lot or any part of the Property, including business uses ancillary to a primary residential use, except that the Owner or Occupant residing in a dwelling on a Lot may conduct such ancillary business activities within the dwelling so long as...
 - a. The existence or operation of the business activity is not apparent or detectable

- by sight, sound, or smell from the exterior of the dwelling; and
- b. The business activity conforms to all zoning requirements for the Property; and
- c. The business activity does not increase traffic around the Property; and
- d. The business activity does not increase the insurance premium paid by the Association or otherwise negatively affect the ability of the Association to obtain insurance coverage; and
- e. The business activity is consistent with the residential character of the Property and does not constitute a nuisance or a hazardous or offensive use or threaten the security or safety of other residents of the Property.
- 2. The terms "business" and "trade" as used in this provision, shall be construed to have their ordinary, generally accepted meanings, and shall include, without limitation, any occupation, work, or activity undertaken on an ongoing basis which involves the provision of goods or services to persons other than the provider's family and for which the provider receives a fee, compensation, or other form of consideration, regardless of whether: (i) such activity is engaged in full or part-time; (ii) such activity is intended to or does generate a profit; or (iii) a license is required thereof. Notwithstanding the above, the use of a Lot by an on-site management company operating on behalf of the Association shall not be considered a trade or business within the meaning of this subparagraph.

Townhomes at Traditions East Neighborhood Association, Inc. HOMEOWNER ASSOCIATION, INC. - REQUEST FOR MODIFICATION REVIEW

PER CCR, THIS APPROVAL MAY TAKE UP TO 45 DAYS FOR APPROVAL AFTER ALL REQUIRED INFORMATION IS RECEIVED

Name	Date
Address	E-Mail
City/State/Zip	Phone Number_
Community	Lot/Block
quickly. Requests mus applicable), detailed des	nitectural Control/Covenants Committee with all information necessary to evaluate the request thoroughly and tinclude, without limitation, the following information: site plan (including all dimensions), color chips (incription of request, list of materials, pictures (if applicable), and any other information as specifically required the Design Guidelines approved for the community.
Description of Modificat	ion Requested:
Estimated Start Date	Estimated Completion Date
considered by the Coven	djacent Homeowners (all homeowners sharing common boundary line): This acknowledgement will be ants Committee but will not be binding upon the Covenants Committee. No application will be considered unless, or the Applicant Homeowner has made a reasonable effort, in the sole discretion of the Board, to have this section
SignatureSignature	Lot () In Favor Of () Not In Favor Of () Lot () In Favor Of () Not In Favor Of () Lot () In Favor Of () Not In Favor Of () t common headings below, all the items listed must be submitted. Please refer to the Covenants for other
necessary information	required for modifications such as detached structures, outdoor play equipment, pools, etc.:
Patio or Walk	
	Lot survey denoting location List of materials to be used
Exterior Deco	rative Objects, Front Porch Flower Pots, Lighting, Etc.
	Description of object
	Location and picture or sketch of object
Garden Plot	Location and size of garden
	Type of plants to be grown
Fencing	
	Picture or drawing of fence type. Dimensions (maximum height may not avoid 6 facts maximum grap between nexts shall be ten feet)
	Dimensions (maximum height may not exceed 6 feet; maximum span between posts shall be ten feet). Color
	Site plan (Plat) denoting location. All drawings must be transposed on the Plat of your Property.
	Crossbeam structure must not be visible from any street (must face inside toward yard).
	Materials
	All nails, screws or fasteners shall be aluminum or hot-dipped galvanized.
	All posts shall be anchored in concrete. Permit (if required by County/City)
Exterior Land	scaping and Maintenance
EARCHOI LAIR	Landscape plan denoting plant material and location.
	Landscape borders: material used photo of material and border design style.

	Play Houses							
		Location (must have min	imum visual impa	ct on adjacent prope	erties)			
		Size and Sketch						
		Materials (in most cases,	material used sho	uld match existing	materials of home)			
	Private Pool							
		Picture or drawing of poo						
		Dimensions (maximum s		t.)				
		Color (must be blue or w						
		Site plan denoting location Type of lighting source.	on.					
		Landscape plan						
	Deck/Porch							
	DCCR/T OTCH	Picture or Drawing (decl	must match any	existing deck).				
		Dimensions	,	8 /				
		Color (must be natural or						
		Site plan denoting location	,	•				
		Materials (must be cedar	, cypress or No. 2	grade or better press	sure-treated wood).			
	Exterior Build	ing Alterations / Paint (Su	bmit only if other	than original pair	nt color)			
		Color	1					
		Area of home to be repair		ther side (in most o	ases adjacent homes cannot be painted the sa	me		
		colors).	e plus homes on e	mer side (iii most e	ases adjacent nomes cannot be painted the sa	ille		
	Storm Windows/Doors							
					ows/doors will be installed.			
		Picture depicting style of						
	Color (window/door trim must be baked enamel and color must be compatible with primary and trim colors). Building Additions							
		Location of addition and						
		Size, color, and detailed			-)			
		Materials (material used Building permit (if requi		ng materials of nom	ie).			
		Bunding permit (if requi	ieu).					
changes	by me. I repres	sent and warrant that the re-	quested changes st	rictly conform to the	approval of the Covenants Committee has be community Design Guidelines and that the I am responsible for complying with all city	ese		
Covenar damages feasance planning limitatio	ats Committee not s or otherwise to , arising out of a g, appearance and n, the structural	or their respective members, anyone requesting approva ny action with respect to any l aesthetics. None of the for integrity, mechanical or ele	Secretary, success al of an architectury submission. The egoing assumes an ctrical design, met	sors, assigns, agents al alteration by read Architectural Revie y responsibility regalhods of construction	riation Advisory Committee or the Associate, representatives or employees shall be liable son of mistake in judgment, negligence or new is directed toward review and approval of arding design or construction, including, with an, or technical suitability of materials. I here any this request or the approval or denial there	for on- site out eby		
Owner's	Signature				Date			
FOR A	RCHITECTUR	AL CONTROL COMMI	TTEE USE	Approved By:				
Date Re	ceived				Covenants Committee Member			
Approve	ed	Not Approved	Conditions					
						==		
Comme	из:					_		